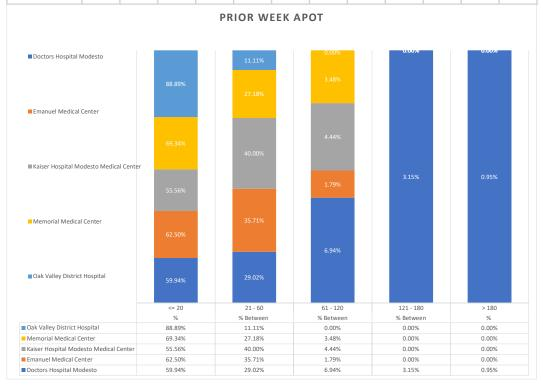
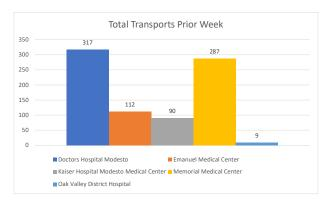
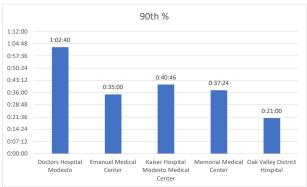
Stanislaus OES APOT

Date Range:10/30/2022 to 11/5/2022 **Provider(s):** AMR, Patterson, Oak Valley, Westside

Destination	90th %	Total Transports	Total	%	Total Between	% Between	Total Between	% Between	Total Between	% Between	Total	%
			<= 20	<= 20	21 - 60	21 - 60	61 - 120	61 - 120	121 - 180	121 - 180	> 180	> 180
Doctors Hospital Modesto	1:02:40	317	190	59.94%	92	29.02%	22	6.94%	10	3.15%	3	0.95%
Emanuel Medical Center	0:35:00	112	70	62.50%	40	35.71%	2	1.79%	0	0.00%	0	0.00%
Kaiser Hospital Modesto Medical Center	0:40:46	90	50	55.56%	36	40.00%	4	4.44%	0	0.00%	0	0.00%
Memorial Medical Center	0:37:24	287	199	69.34%	78	27.18%	10	3.48%	0	0.00%	0	0.00%
Oak Valley District Hospital	0:21:00	9	8	88.89%	1	11.11%	0	0.00%	0	0.00%	0	0.00%
Stanislaus OES Total	0:44:48	815	517	63.44%	247	30.31%	38	4.66%	10	1.23%	3	0.37%







• 90th % is the response time for 9 out of 10 calls.