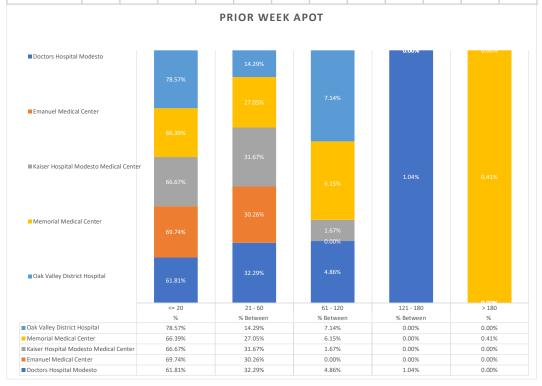
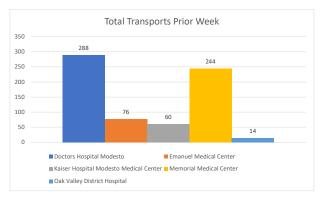
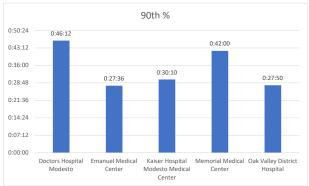
Stanislaus OES APOT

Date Range:10/16/2022 to 10/22/2022 **Provider(s):** AMR, Patterson, Oak Valley, Westside

Destination	90th %	Total Transports	Total	%	Total Between	% Between	Total Between	% Between	Total Between	% Between	Total	%
			<= 20	<= 20	21 - 60	21 - 60	61 - 120	61 - 120	121 - 180	121 - 180	> 180	> 180
Doctors Hospital Modesto	0:46:12	288	178	61.81%	93	32.29%	14	4.86%	3	1.04%	0	0.00%
Emanuel Medical Center	0:27:36	76	53	69.74%	23	30.26%	0	0.00%	0	0.00%	0	0.00%
Kaiser Hospital Modesto Medical Center	0:30:10	60	40	66.67%	19	31.67%	1	1.67%	0	0.00%	0	0.00%
Memorial Medical Center	0:42:00	244	162	66.39%	66	27.05%	15	6.15%	0	0.00%	1	0.41%
Oak Valley District Hospital	0:27:50	14	11	78.57%	2	14.29%	1	7.14%	0	0.00%	0	0.00%
Stanislaus OES Total	0:41:10	682	444	65.10%	203	29.77%	31	4.55%	3	0.44%	1	0.15%







• 90th % is the response time for 9 out of 10 calls.