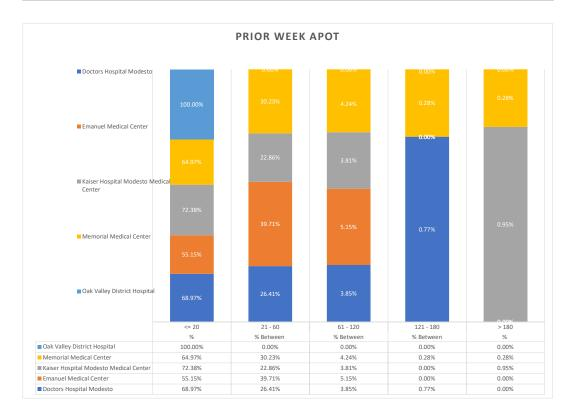
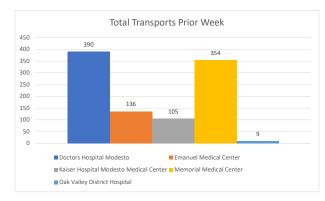
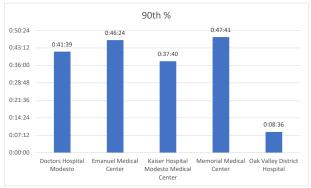
Stanislaus OES APOT

Date Range:08/14/2022 to 08/20/2022 **Provider(s):** AMR, Patterson, Oak Valley, Westside

Destination	90th %	Total Transports	Total	%	Total Between	% Between	Total Between	% Between	Total Between	% Between	Total	%
			<= 20	<= 20	21 - 60	21 - 60	61 - 120	61 - 120	121 - 180	121 - 180	> 180	> 180
Doctors Hospital Modesto	0:41:39	390	269	68.97%	103	26.41%	15	3.85%	3	0.77%	0	0.00%
Emanuel Medical Center	0:46:24	136	75	55.15%	54	39.71%	7	5.15%	0	0.00%	0	0.00%
Kaiser Hospital Modesto Medical Center	0:37:40	105	76	72.38%	24	22.86%	4	3.81%	0	0.00%	1	0.95%
Memorial Medical Center	0:47:41	354	230	64.97%	107	30.23%	15	4.24%	1	0.28%	1	0.28%
Oak Valley District Hospital	0:08:36	9	9	100.00%	0	0.00%	0	0.00%	0	0.00%	0	0.00%







• 90th % is the response time for 9 out of 10 calls.